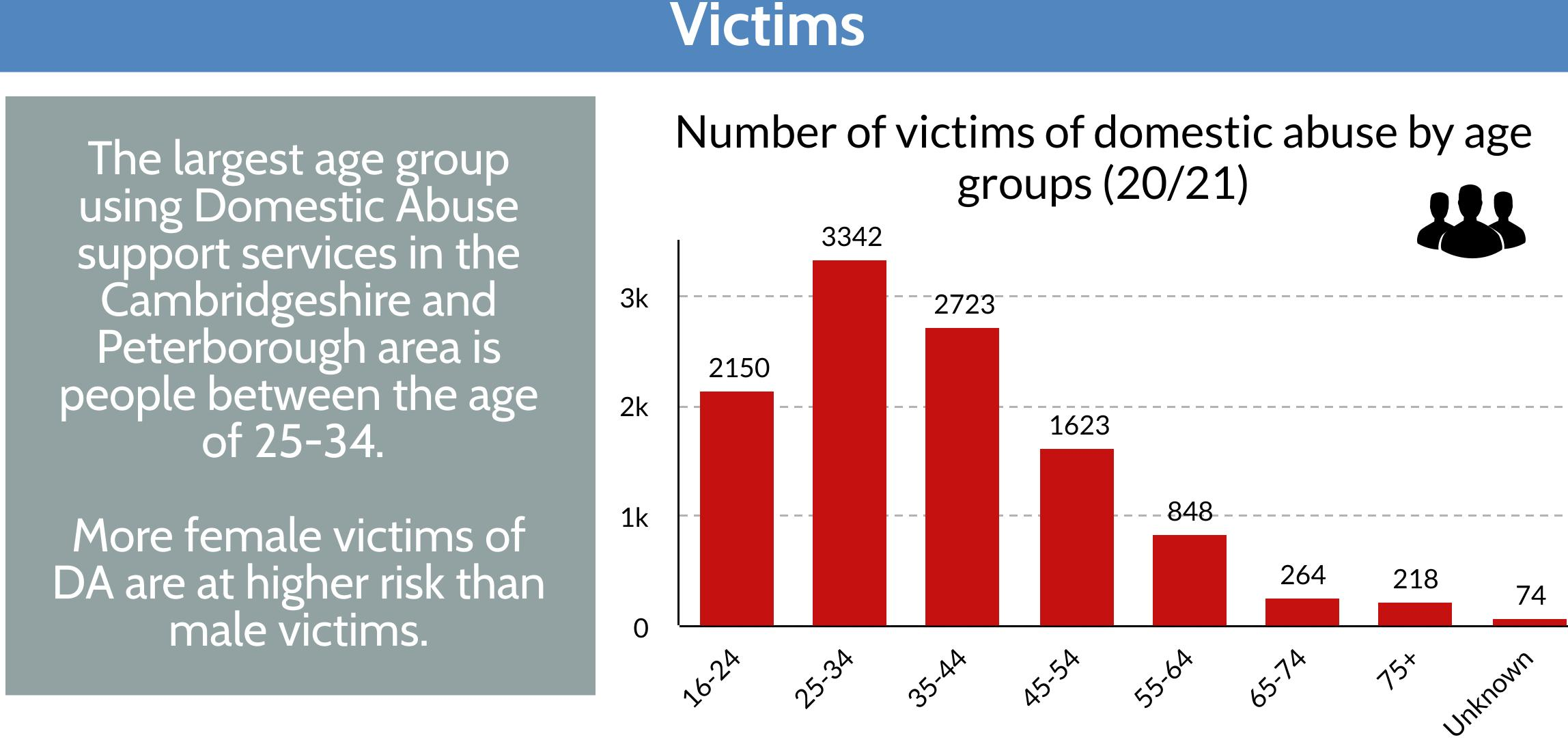
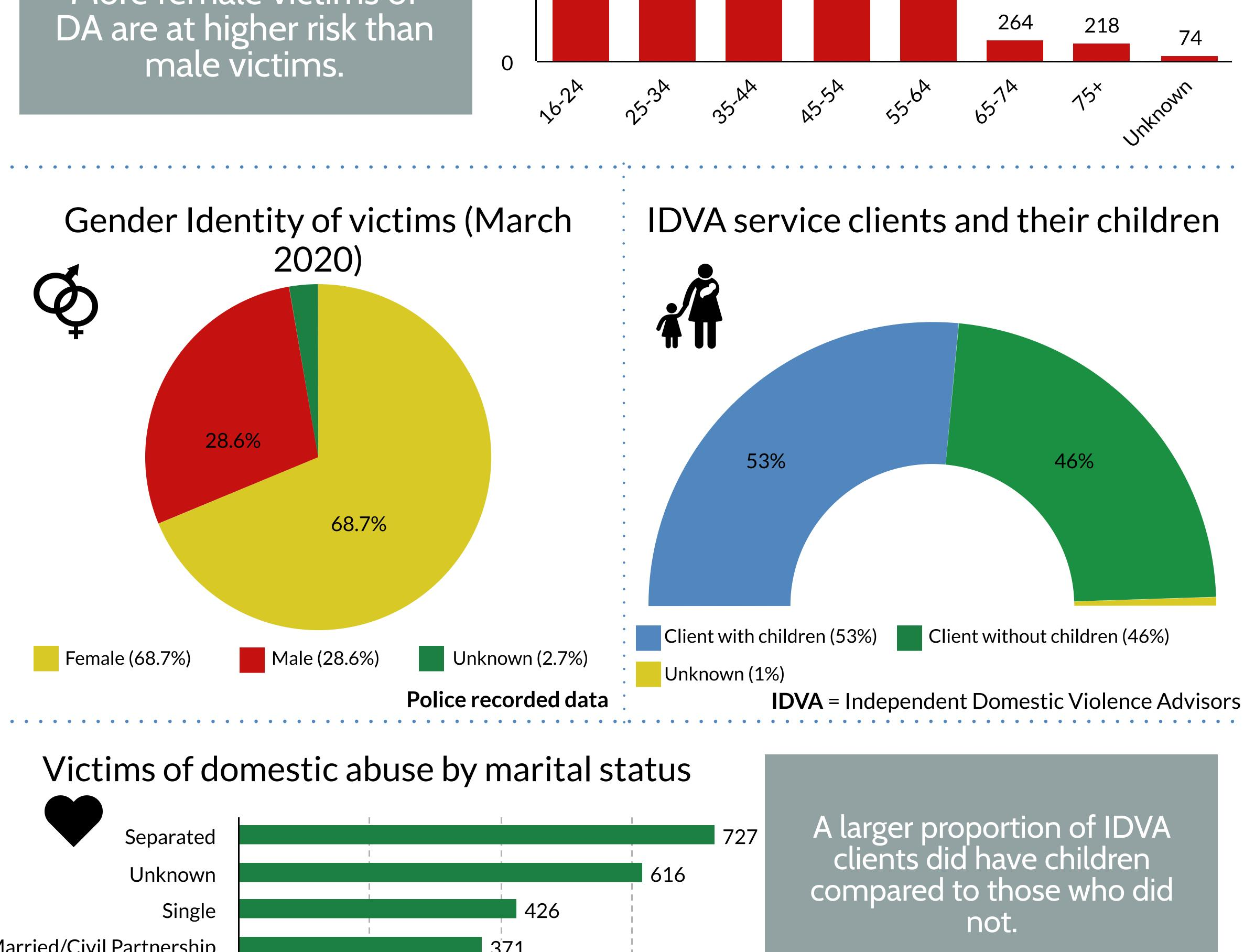
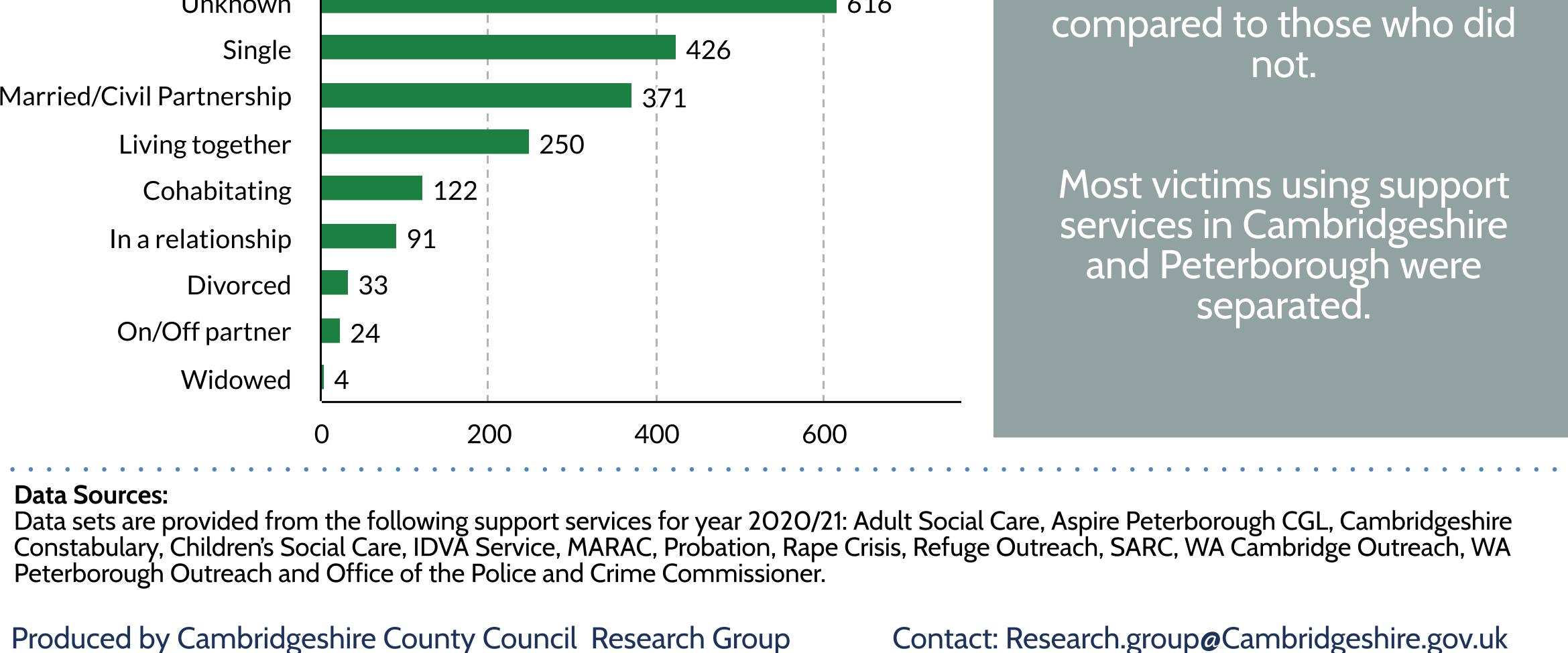
Cambridgeshire and Peterborough Domestic Abuse and Sexual Violence **Partnership**

Safe Accommodation Needs Assessment 2021 - Key Findings







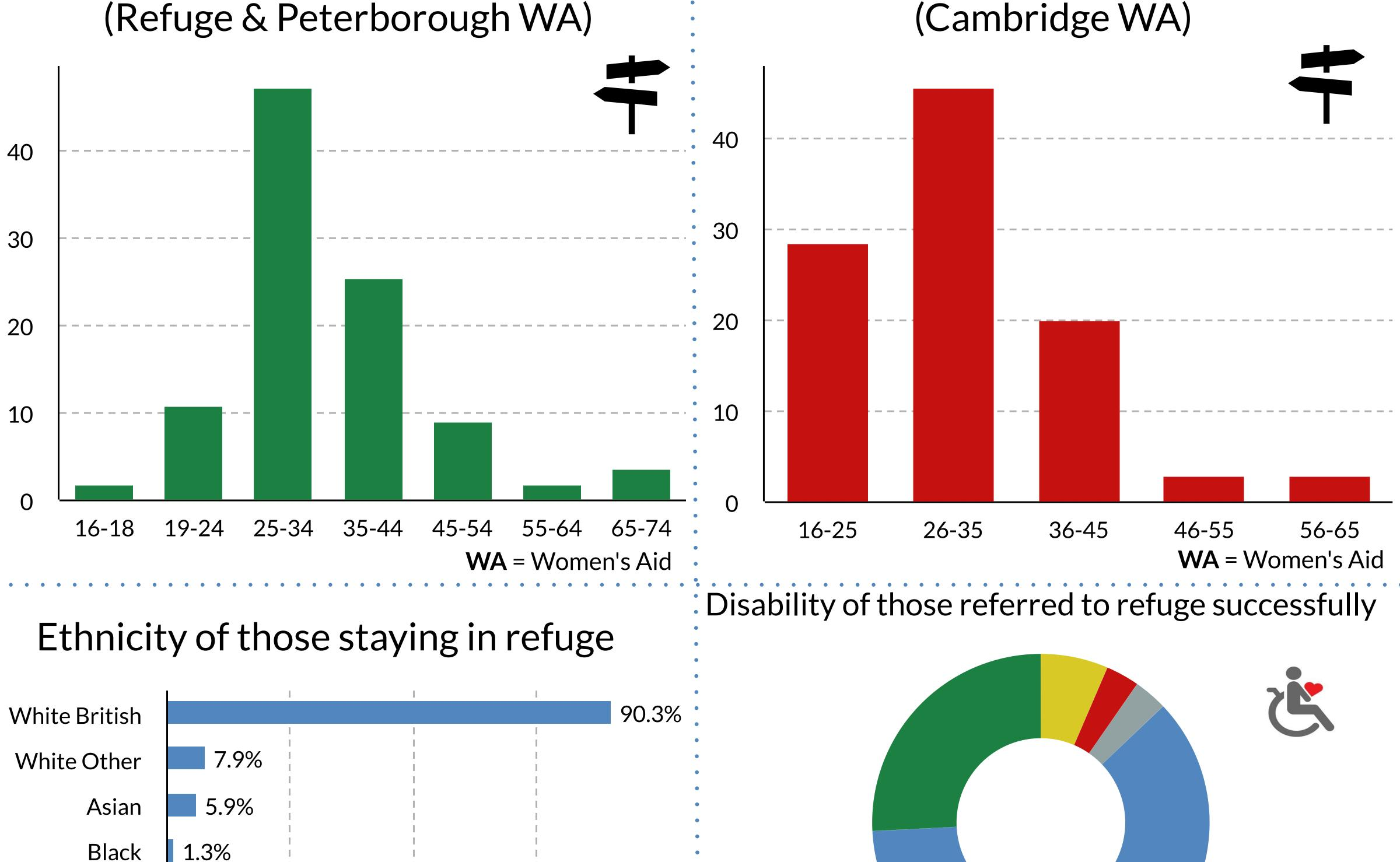
Refuge Accommodation

www.cambridgeshireinsight.org.uk

% of successful referrals by age % of successful referrals by age

Most people staying in refuge were aged between 25-35 (26-35 for Cambridge Women's Aid).

A low amount of successfully referred people were aged 46 or over.

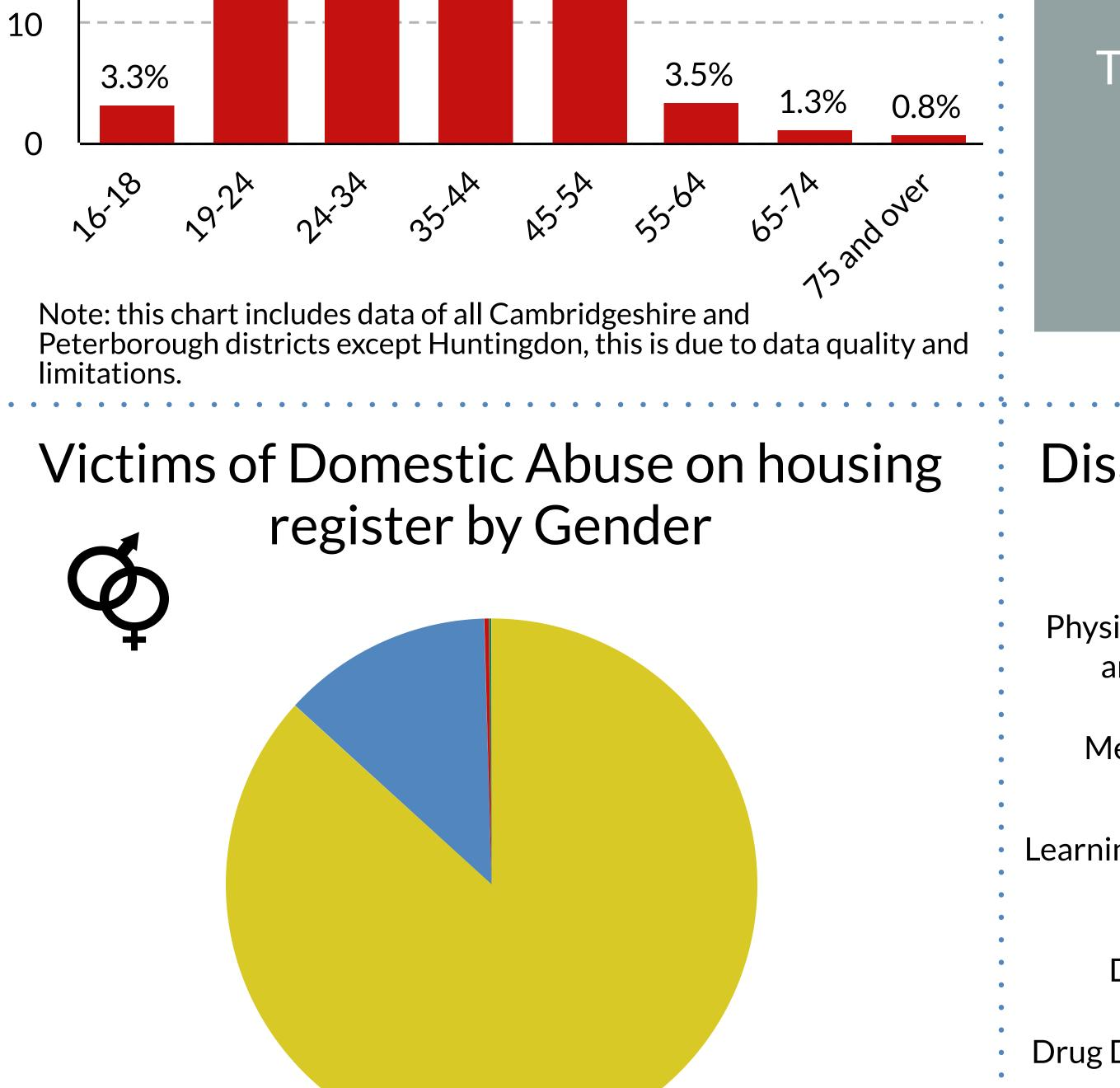


0.6% Other Mixed 2% 0.3% Gypsy Physical disability/Mobility Impairment (6.4%) White Irish 0.8% Deaf/Hearing Impairment (3.2%) 25 75 50 Visual Impairment (3.2%) Mental Health (61.3%) Other Long-Term Conditions (25.8%) **IDVA** = Independent Domestic Violence Advisors Majority of clients are White British. If clients have uncertain legal status, they may not be entitled to public funds. 34% of successful referrals from 2020/21 were recorded as having a disability. **Data Sources:** Data sets are provided from the following support services for year 2020/21: Adult Social Care, Aspire Peterborough CGL, Cambridgeshire Constabulary, Children's Social Care, IDVA Service, MARAC, Probation, Rape Crisis, Refuge Outreach, SARC, WA Cambridge Outreach, WA Peterborough Outreach and Office of the Police and Crime Commissioner. Contact: Research.group@Cambridgeshire.gov.uk Produced by Cambridgeshire County Council Research Group

The most common age group of 35.1% victims on housing register due to DA

www.cambridgeshireinsight.org.uk

Housing options beyond emergency accommodation



Domestic Abuse victims on housing

register 20/21 by age

24.7%

14.9%

20

16.8%

The most common disability recorded across the district councils in 2020 was 'history of mental health problems'. Disability of those referred to refuge (Cambridgeshire only) Physical ill health 101 and disability 169 Mental Health 104

was 25-34 yrs.

The large majority of those accessing

housing services at the district

councils were female.

Learning Disability Alcohol 23 Dependency 19 Drug Dependency 50 100 150 Female (86.7%) Male (12.8%) Unknown (0.3%) Transgender (0.1%) **Data Sources:** Data sets are provided from the following support services for year 2020/21: Adult Social Care, Aspire Peterborough CGL, Cambridgeshire Constabulary, Children's Social Care, IDVA Service, MARAC, Probation, Rape Crisis, Refuge Outreach, SARC, WA Cambridge Outreach, WA Peterborough Outreach and Office of the Police and Crime Commissioner.

Key recommendations

Increasing support/services for specific groups of residents: Lithuanian and Polish women

- Gypsy/traveller communities
- Older people
- Women
- People with uncertain immigration status

Limitations of the report: inconsistent data across agencies.

· Residents with disabilities (especially women with mental health issues and misusing substances)